OMNI-402



ANTENNAS | OMNI-402 SERIES

OMNI DIRECTIONAL MARINE ANTENNA

HIGH PERFORMANCE 2X2 MIMO LINEAR MARINE & COASTAL 410MHZ - 2700MHZ ANTENNA





















AREA

2x2 MIMO Marine Quality High-Performance Omni Directional

- Easy mounting with feed through 1-inch marine standard adapter bracket included
- Robust and All-weather proof for harsh conditions at sea
- Various 316 Stainless Steel mounting brackets available
- UV and Saltwater protected against tempestuous weather **Conditions**
- Protected against water and dust ingress, IP68

Product Overview

The OMNI-402 is an ultra-wide band antenna, which covers all contemporary LTE operating frequencies with excellent balanced gain across all frequencies, while providing 2x2 MIMO capability from its vertically separated radiating elements, all in the same radome. The antenna design allows the antenna to have superior pattern control over the entire frequency range making the OMNI-402 a true high performance omni-directional MIMO antenna, suitable for marine and coastal applications. Usable in all parts of the world, the OMNI-402 guarantees signal reception almost everywhere. Poynting Antennas achieves this through new antenna configuration using multiple dipoles and a unique (patented) feed network. The antenna is future proof as it covers the 450 MHz LTE frequency which is becoming more popular in various regions and countries!

Features

- Medium gain omni-directional antenna
- The antenna is purpose-built for marine and coastal applications
- UV and Salt-water resistant
- Robust and weather resistant
- 2x2 MIMO
- 2.4 2.5 GHz band can be used as Wi-Fi antenna

Application Areas

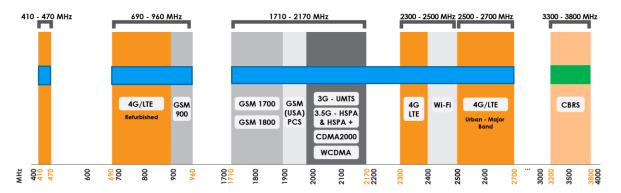
- Marine applications / Yachts / Boats / Ferries
- **Enhanced LTE Reception**
- IoT and M2M
- Poor data signal reception
- Improve data transmission connection reliability & stability
- Wi-Fi Applications





Frequency bands

OMNI-402 is suitable for the following frequency bands | 410-470 MHz | 690-960 MHz | 1710-2170 MHz | 2300-2700 MHz |





Indicates the frequency bands which the OMNI-402 supports

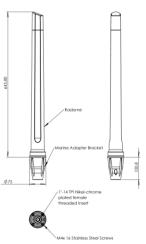
OMNI-402 supports the CBRS bands - not recommended for marine applications

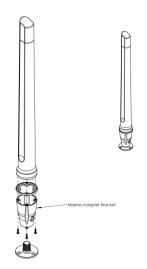
Antenna Overview

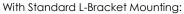
	LTE
Frequency Bands	410 MHz - 2700 MHz
Peak Gain	6.2 dBi
Coax Cable Type	Twin Siamese HDF 195
Coax Cable Length	2m
Connector Type	2 x SMA male

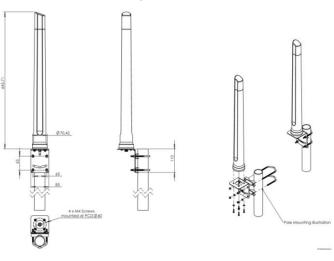
Technical Drawings

With Standard Marine Mounting:











Electrical Specifications

410-470 MHz Frequency bands: 690-960 MHz

> 1710-2170 MHz 2300-2700 MHz

Gain (max) Port 1 & 2: 6.2 dBi

VSWR Port 1 & 2: ≤ 2.5:1 across 92% of the band

Feed power handling: 10 W

Input impedance: 50 Ohm (nominal)

Polarisation: Linear Vertical

0.35 dB/m @ 900 MHz Coax cable loss:

0.53 dB/m @ 2000 MHz

0.6 dB/m @ 2500 MHz 0.72 dB/m @ 3500 MHz

DC short: Yes

Coax Cable & Connector Type

Cable length: 2m

Twin Siamese HDF 195 Coax cable type:

2 x SMA male Connector type:

*The coax cable and connector are factory mounted to the antenna

Product Box Contents

Antenna: A-OMNI-0402

Mounting bracket: Marine Adapter (1" -14 TPI)

& L-bracket (Ø30-50mm Pole)

Ordering Information

Commercial name: OMNI-402

Order product code: A-OMNI-0402-V1

EAN number: 0707273470393 **Mechanical Specifications**

Product dimensions ± 750 mm x 75 mm (Incl. BRKT-40)

Packaged dimensions: 704 mm x 147 mm x 100 mm

Weight: 0,86 Kg

Packaged weight: 1,76 Kg

Radome material: UV Stable SAN Marine ASA

Radome colour: Brilliant White

Pantone P 179-1 C

Standard 1" -14 TPI marine mount **Mounting Type:**

& Wall/pole mount

Environmental Specifications, Certification & Approvals

Wind Survival: <160 km/h

Temperature Range (Operatina): -40°C to +80°C

Environmental Conditions: Outdoor/Indoor

Water ingress protection ratio/standard: IP 68

MIL-STD 810F/ASTM B117 Salt Spray:

Operating Relative Humidity: Up to 98%

Storage Humidity: 5% to 95% - non-condensing

Storage Temperature: -40°C to +80°C

Flammability Rating: UL 94-HB

IK 08 Impact resistance:

Product Safety & Complies with CE, EN, CSA, RoHS and IEC **Environmental:**





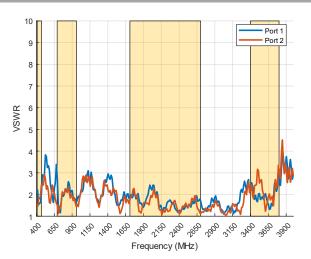






Antenna Performance Plots





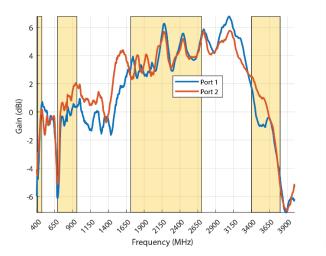
Voltage Standing Wave Ratio (VSWR)*

VSWR is a measure of how efficiently radio-frequency power is transmitted from a power source, through a transmission line, into a load. In an ideal system, 100% of the energy is transmitted which corresponds to a VSWR of 1:1.

The OMNI-402 delivers superior performance across all bands with a VSWR of <2.5:1 across 92% of the band.

* Measured with 2m low loss cable

GAIN: (excluding cable loss




Gain in dBi

6.2 dBi is the peak gain across all bands from 410 - 2700 MHz

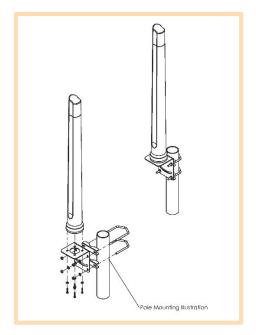


Radiation Patterns (Ports 1 & 2)



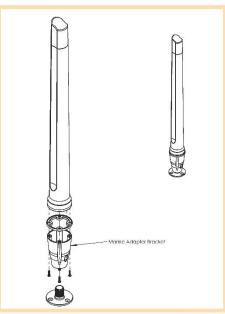


Mounting Options



Pole Mount

L-Bracket 316 Stainless Steel – included (for Ø 30-50mm pole)



Marine Bracket Mount

1" -14 TPI female adapter – included

Mounts to standard marine brackets:

- BRKT-37: Flat Mount Optional
- BRKT-38: Ratchet Mount Optional
- BRKT-39: Rail Mount Optional

See Optional Accessories below

Also available: BRKT-41 with 1.25" – 11TPI female adapter (Optional) See Accessories below



Optional Accessories



BRKT-37

Marine flat mount antenna bracket 1"-14TPI 316 Stainless Steel



BRKT-38

Marine ratchet rail mount antenna bracket 1"-14TPI 316 Stainless Steel



BRKT-39

Heavy duty marine mount antenna bracket 1"-14TPI 316 Stainless Steel

See accessories technical specifications on www.poynting.tech

Contact Poynting

Poynting Antennas (Pty) Ltd - Head Office Unit 4, N1 Industrial Park Landmarks Avenue, Samrand, 0157 South Africa

Phone: +27 (0) 12 657 0050 **E-mail:** sales@poynting.co.za

Poynting Europe

Regus Business Center Neue Messe Riem Kronstadter Straße 4 81677 München Germany

Phone: +49 89 208026538

E-mail: sales-europe@poynting.tech